

The Winchester

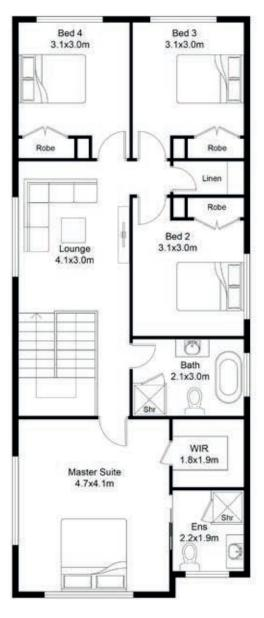
DOUBLE STOREY

Suits 10m frontage

BEDS BATHS CARSPACES







First floor plan

MK I

Width	7.67m
Depth	15.95m
Ground floor	88.82m ²
First Floor	97.23 m ²
Garage	19.28m ²
Porch	1.29m ²

HOUSE **206.62m² 22sq**

Disclaimer: All photographs, facades, colour schemes, floor plans and dimensions are for illustrative purposes only and may vary slightly to the end product.



The Winchester

DOUBLE STOREY

Suits 10m frontage

BEDS	BATHS	CARSPACES
4	2.5	1



Ground floor plan

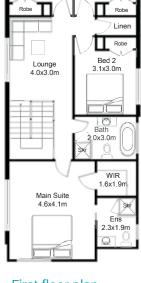


First floor plan

Bed 4 3.1x3.0m



Ground floor plan




Bed 3 3.1x3.0m

First floor plan

MK II Width

Width	7.67m
Depth	18.95m
Ground floor	88.82m ²
First Floor	97.23 m ²
Garage	19.28m ²
Porch	1.29m ²
Alfresco	10.5m ²



MK III

Width	7.67m
Depth	18.95m
Ground floor	98.75m ²
First Floor	101.72 m ²
Garage	19.28m ²
Porch	1.44m ²
Alfresco	9.36m ²

HOUSE		
230.55m ²	25sq	

Disclaimer: All photographs, facades, colour schemes, floor plans and dimensions are for illustrative purposes only and may vary slightly to the end product.